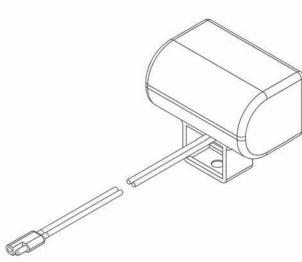
## Wiring Power Pad Attaching SAE Quick Disconect Pig Tail to Your Accessories





Each Power Pad (PR-PP5) comes with one SAE quick disconnect pig tail. The red wire is the positive12vdc and the black wire is the negative 12vdc. There are multiple ways to attach the wires together.

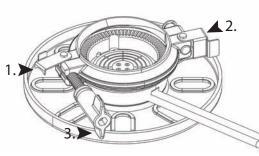
1. The best way for any wiring application is soldering each lead together and then covering each joint with shrink tubing.

2. Another way would be to crimp the wires together using butt-splice connectors or male and female spade connectors. then covering each joint with shrink tubing or electrical tape. If you use electrical tape, wrap tape with a minimum of 2 layers while stretching the tape slightly.

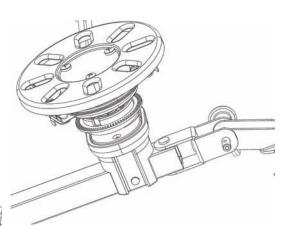
3. Using wire nuts would be the least favorable way of connecting the wires. When using wire nuts make sure to get them tight and completely cover connection with electrical tape.

CAUTION: The Power Rail master power switch should always be in the OFF position before adding or exchanging accessories.

MOUNTING POWER PAD PR-PP5 is included with the PR3256K



Unlatch nut (1) and clamp (2) locking tabs. Then unscrew wingnut (3).



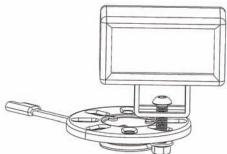
Line Power Pad up with the PCB mount on the Power Rail.Then push down firmly until clamp snaps in place.

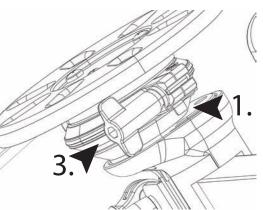
Close clamp locking tab.

Clamp locking tab (2) \***MUST**\* be latched before tightening wingnut (3)

MOUNTING LED LIGHTS (PowerPad) (LED Light and mounting bolts not included)

To mount lights to Power Pad place bolt through light bracket. Use one of the universal mounting slots on the Power Pad





Tighten clamp wingnut (3). Then close nut locking tab (1).







Southern Audio Services, Inc.., warrants all products to be free from defects in material and workmanship for a period of one (1) year from the date of purchase. In the event the product is not as warranted, SAS's sole obligation shall be to repair or replace the defective product at SAS's option: SAS limits its obligation under any implied warranties under state laws to a period not to exceed the limited warranty period. SAS and its authorized dealers specifically disclaim liability for any incidental or consequential damages. Some states do not allow limitations on how long an implied warranty lasts, and some states do not allow the exclusion or limitation of incidental or consequential damages, so the above limitation or exclusions may not apply to you. This warranty gives you specific legal rights, and you may have other rights, which vary from state to state.

What is covered: This warranty covers all defects in materials or workmanship (parts and labor) in the product.

What is not covered: This warranty does not cover the following:

- 1. Damages occurring during shipment of the product to SAS for repair (Claims must be presented to the carrier).
- 2. Damages caused by accident, abuse, negligence, misuse or improper Operation or installation.
- 3. Damages caused by an act of God, including without limitation, fire, flood Storm or other acts of nature.
- 4. Any product, which has a serial number, defaced, altered, modified, or removed.
- 5. Any product that has been altered or modified without SAS's consent.

How to obtain warranty services:

- 1. You are responsible for delivery of the product to SAS or contact SAS at 1-800-THE TUBE for a Return Authorization number. The Return Authorization number must be clearly written on the outside of the box. Freight must be prepaid to SAS. Warranty replacement parts will be returned freight prepaid. The entire product may be returned for warranty service, but return will be freight collect.
- 2. You must provide proof of the date of purchase of the product. If proof of purchase is not provided, original date of manufacture will be used to determine warrantyperiod.
- 3. You must package the product securely to avoid damage during shipment.
- 4. After acquiring a Return Authorization number, ship to the address below. Please complete this section and retain for your records.

Southern Audio Services 14763 Florida Blvd. Baton Rouge La. 70819	
Model(s) purchased	
Serial number(s)	
Date Purchased	
Place of Purchase	